Corner of Narellan, Camden and Kelicar Roads Campbelltown NSW 2560

GenesisCare Sign Off:	
GC Site Manager approval: _	Date:
GC Brand Manager approval:	Date:







CLIENT Genesis Care PROJECT GC159 Campbelltown FILE NAME GC159_R00 GenesisCare_Campbelltown_External Identity Signs

FILE PATH W:\Projects\G\Genesis Care Direct\GC159 Campbelltown\DESIGN

DATE 15/06/2021 DRAWN BY

SC

REVISION

PAGE 00 01 / 11

- Plan View



Corner of Narellan, Camden and Kellicar Roads Campbelltown NSW 2560

Sign 1

High Level Sign Illuminated (FL.FIL.GW.1000)

Sign 2

Drop Off Entry Wall Sign Illuminated (FL.FIL.GW.800)

Sign 3

Totem Sign Illuminated (TS.FIL.4000)

Signcraft creating brand presence
1300 744 633 www.signcraft.com.au

CLIENT Genesis Care
PROJECT GC159 Campbelltown

FILE NAME GC159_R00 GenesisCare_Campbelltown_External Identity Signs

FILE PATH W:\Projects\G\Genesis Care Direct\GC159 Campbelltown\DESIGN

 DRAWN BY

REVISION

00

O2 / 11

- Artist Impression

(FL.FIL.GW.1000)

Corner of Narellan, Camden and Kellicar Roads Campbelltown NSW 2560 Sign 1 High Level Sign Illuminated



Signcraft
creating brand presence
www.signcraft.com.au

CLIENT Genesis Care
PROJECT GC159 Campbelltown

FILE NAME GC159_R00 GenesisCare_Campbelltown_External Identity Signs

 $\label{thm:lem:path:w:projectsG} FILE\ PATH \quad W:\ Projects\ Genesis\ Care\ Direct\ GC159\ Campbelltown\ DESIGN$

DATE 15/06/2021 DRAWN BY

SC

REVISION

00

ON PAGE 03/11

- Artist Impression



Corner of Narellan, Camden and Kellicar Roads Campbelltown NSW 2560

Sign 2

Drop Off Entry Wall Sign Illuminated (FL.FIL.GW.800)

Sign 3

Totem Sign Illuminated (TS.FIL.4000)

1300 744 633 www.signcraft.com.au

CLIENT Genesis Care

PROJECT GC159 Campbelltown

FILE NAME GC159_R00 GenesisCare_Campbelltown_External Identity Signs

FILE PATH W:\Projects\G\Genesis Care Direct\GC159 Campbelltown\DESIGN

DATE 15/06/2021 DRAWN BY

SC

REVISION

PAGE 00 04/11

- East Elevation

Illuminated

(FL.FIL.GW.1000)

Corner of Narellan, Camden and Kellicar Roads Campbelltown NSW 2560 Sign 1 High Level Sign





CLIENT Genesis Care PROJECT GC159 Campbelltown FILE NAME GC159_R00 GenesisCare_Campbelltown_External Identity Signs

FILE PATH W:\Projects\G\Genesis Care Direct\GC159 Campbelltown\DESIGN

DATE 15/06/2021 DRAWN BY

SC


REVISION

PAGE 00 05 / 11

- West Elevation

Corner of Narellan, Camden and Kellicar Roads Campbelltown NSW 2560

Sign 2 Drop Off Entry Wall Sign Illuminated (FL.FIL.GW.800)



Signcraft
creating brand presence
www.signcraft.com.au

CLIENT Genesis Care
PROJECT GC159 Campbelltown

FILE NAME GC159_R00 GenesisCare_Campbelltown_External Identity Signs

FILE PATH W:\Projects\G\Genesis Care Direct\GC159 Campbelltown\DESIGN

DATE 15/06/2021 DRAWN BY

REVISION


SION PAGE 06 / 11

THIS DRAWING REMAINS THE PROPERTY OF SIGNCRAFT PTY LTD. NO PART MAY BE REPRODUCED WITHOUT WRITTEN PERMISSION. THE CONTENT OF THIS DRAWING IS COPYRIGHT AND CONFIDENTIAL

- North Elevation

Corner of Narellan, Camden and Kellicar Roads Campbelltown NSW 2560

> Sign 3 Totem Sign Illuminated (TS.FIL.4000)



1300 744 633 www.signcraft.com.au

CLIENT Genesis Care PROJECT GC159 Campbelltown FILE NAME GC159_R00 GenesisCare_Campbelltown_External Identity Signs

FILE PATH W:\Projects\G\Genesis Care Direct\GC159 Campbelltown\DESIGN

DATE 15/06/2021

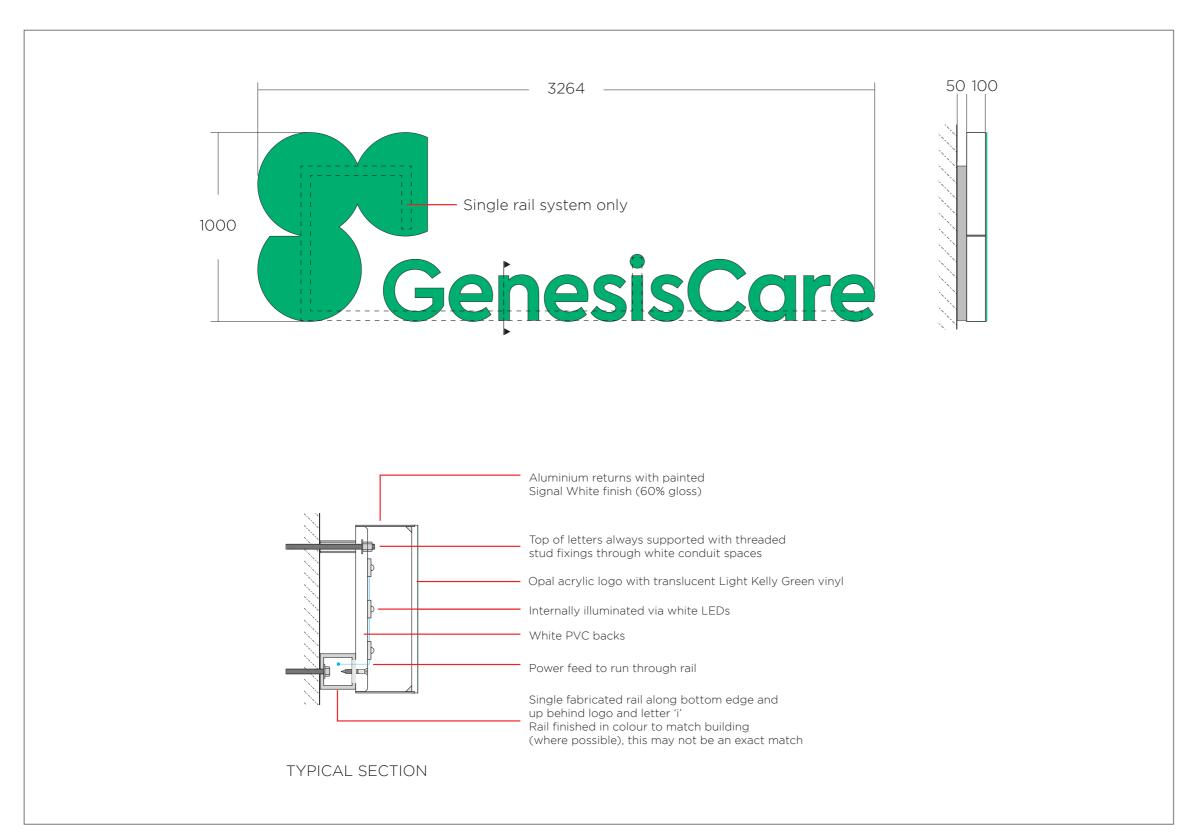
DRAWN BY SC

REVISION

PAGE 00 07 / 11

Sign 1 - Illuminated High Level Sign

FL.FIL.GW.1000



Materials

Fabricated aluminium 3D graphics with painted white finish

Opal acrylic faces with face applied translucent vinyl

Internal illumination via LEDs

Graphics are mounted on a single rail which also carries the cabling

Installation

Mechanically fix to wall with suitable fixings





CLIENT Genesis Care

PROJECT GC159 Campbelltown

FILE NAME GC159_R00 GenesisCare_Campbelltown_External Identity Signs

FILE PATH W:\Projects\G\Genesis Care Direct\GC159 Campbelltown\DESIGN

DATE

15/06/2021

DRAWN BY

SC

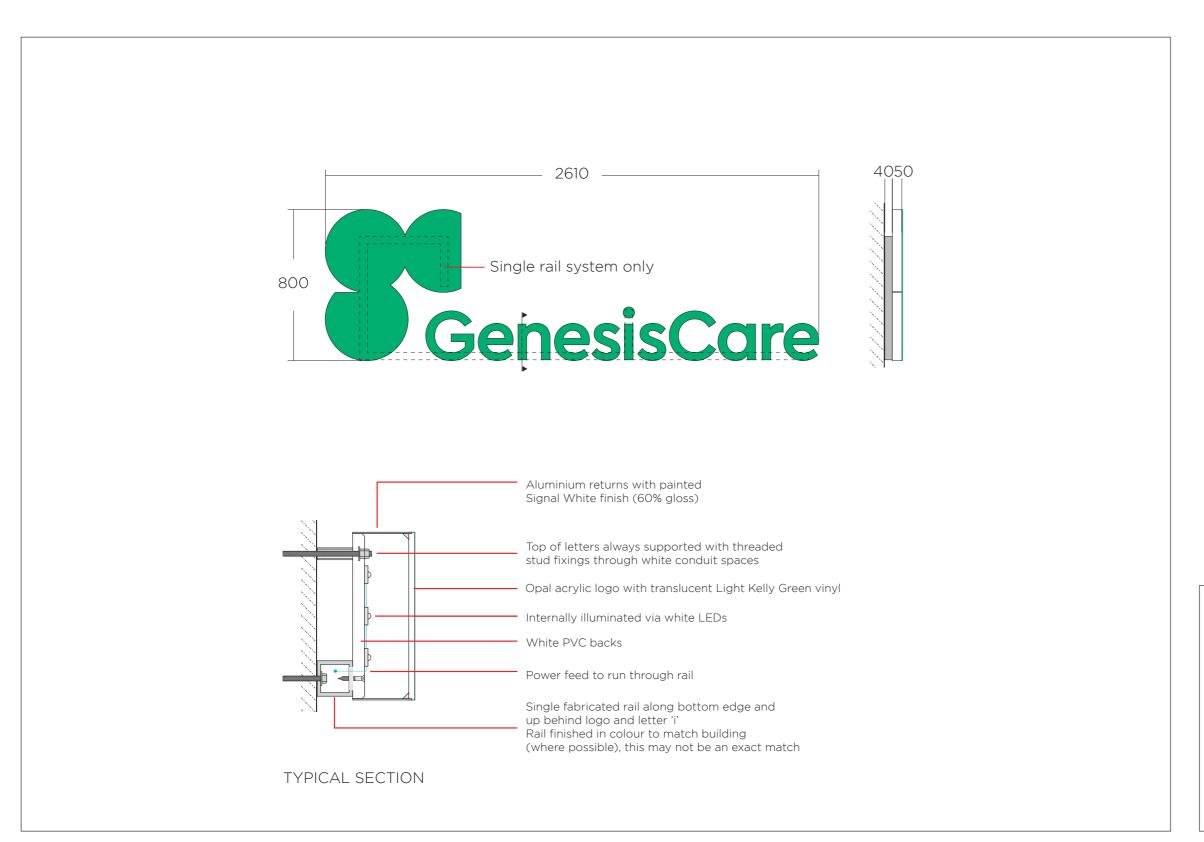
REVISION

PAGE 00 08/11

THIS DRAWING REMAINS THE PROPERTY OF SIGNCRAFT PTY LTD. NO PART MAY BE REPRODUCED WITHOUT WRITTEN PERMISSION. THE CONTENT OF THIS DRAWING IS COPYRIGHT AND CONFIDENTIAL

Sign 2 - Illuminated Drop Off Entry Sign

FL.FIL.GW.800



Materials

Fabricated aluminium 3D graphics with painted white finish

Opal acrylic faces with face applied translucent vinyl

Internal illumination via LEDs

Graphics are mounted on a single rail which also carries the cabling

Installation

Mechanically fix to wall with suitable fixings





CLIENT Genesis Care

PROJECT GC159 Campbelltown

FILE NAME GC159_R00 GenesisCare_Campbelltown_External Identity Signs

FILE PATH W:\Projects\G\Genesis Care Direct\GC159 Campbelltown\DESIGN

DATE

15/06/2021

DRAWN BY

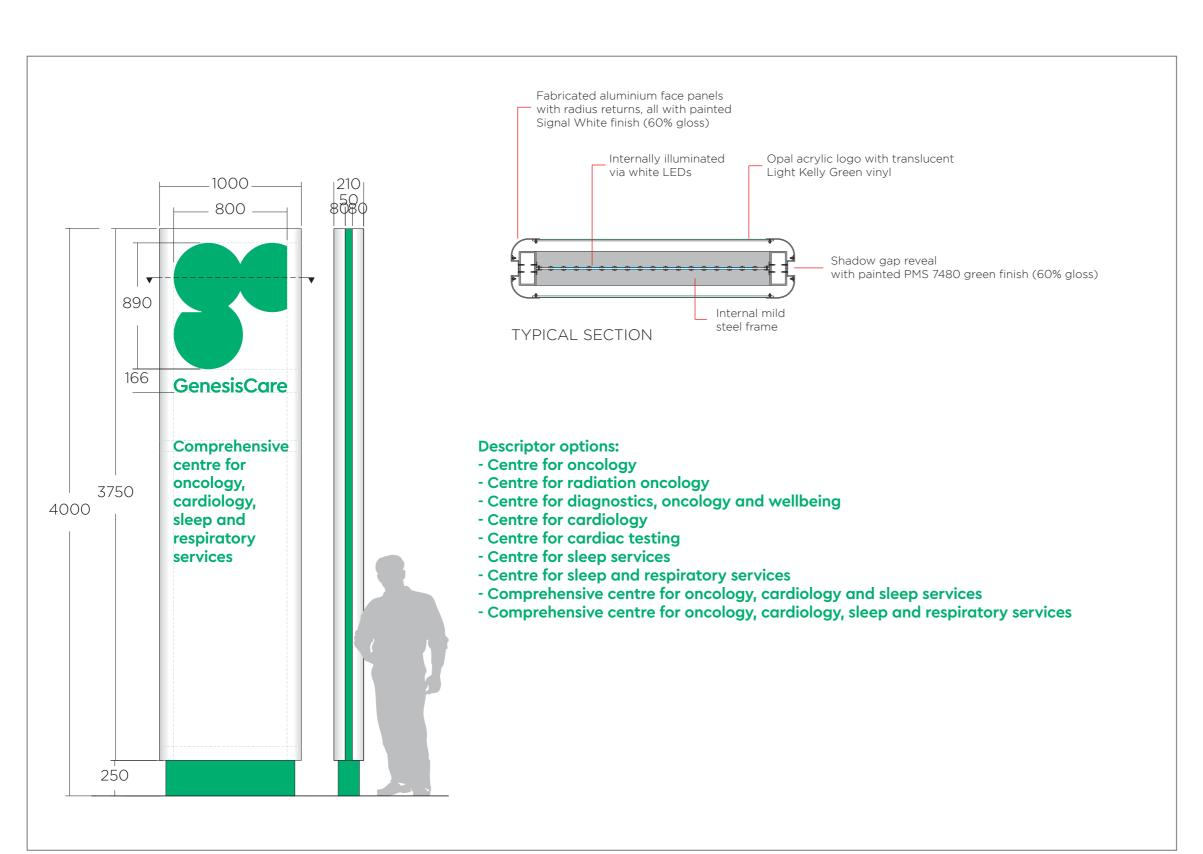
SC

REVISION

PAGE 00 09/11

Sign 3 - Illuminated Totem Sign

TS.FIL.4000



Materials

Fabricated aluminium face panels with radius returns with painted white finish

Aluminium panels clad over an internal mild steel frame

Shadow gap down either side with painted green finish

GenesisCare logo profile cut through top panel and backed up with opal acrylic with face applied translucent vinyl

Internal illumination via LEDs

Descriptor text is face applied green vinyl graphics

Installation

Installation details TBC dependant on the site conditions





CLIENT Genesis Care
PROJECT GC159 Campbelltown

 ${\it FILE NAME \ \ GC159_R00 \ Genesis Care_Campbelltown_External \ Identity \ Signs}$

FILE PATH W:\Projects\G\Genesis Care Direct\GC159 Campbelltown\DESIGN

 DRAWN BY

SC

REVISION

00 10 / 11

PAGE

Revision Details

00

15/06/2021 - SC

- Initial release for client review



CLIENT Genesis Care

PROJECT GC159 Campbelltown

FILE NAME GC159_R00 GenesisCare_Campbelltown_External Identity Signs

FILE PATH W:\Projects\G\Genesis Care Direct\GC159 Campbelltown\DESIGN

DATE 15/06/2021 DRAWN BY

SC

REVISION

00 11/11

PAGE